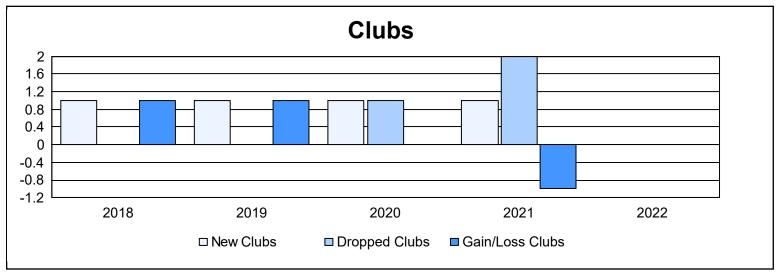
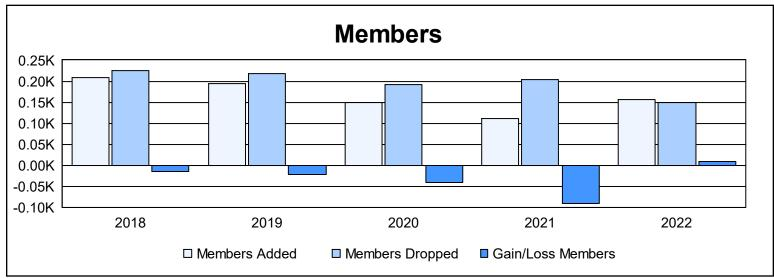
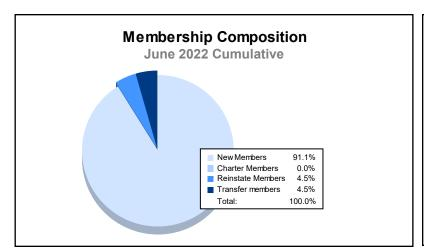
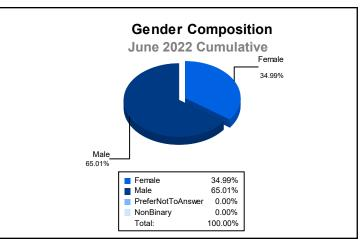
District 41 As of June 2022 Cumulative

Year	New Clubs	Dropped Clubs	Gain/ Loss Clubs	New Members	Charter Members	Reinstate Members	Transfer Members	Total Member Added	Total Members Dropped	Gain/ Loss Members
2017-2018	1	0	1	176	21	4	7	208	224	-16
2018-2019	1	0	1	154	23	11	7	195	218	-23
2019-2020	1	1	0	111	28	2	9	150	191	-41
2020-2021	1	2	-1	59	39	4	10	112	203	-91
2021-2022	0	0	0	143	0	7	7	157	148	9
Average	1	1	0	129	22	6	8	164	197	-32









MBR0065 Page 2 of 2 4/10/2023 8:12:15AM